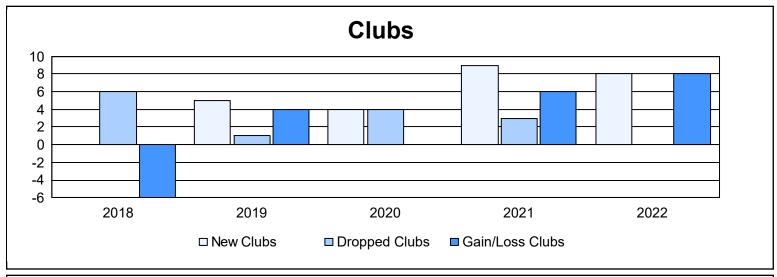
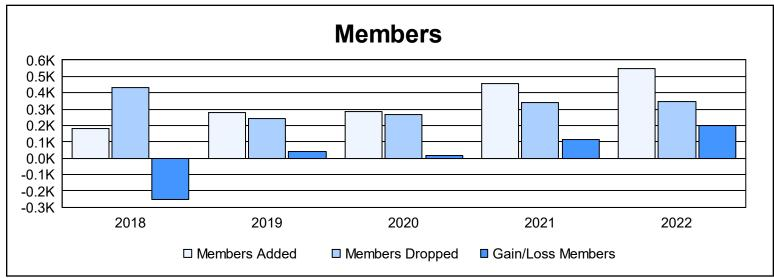
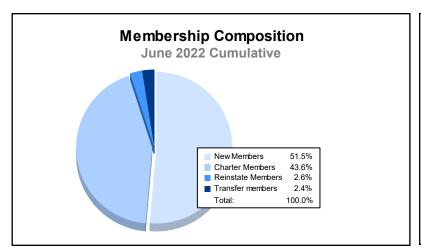
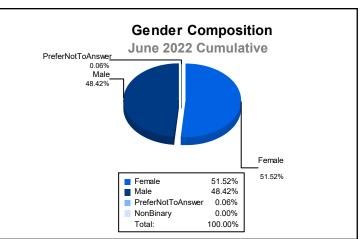
District H 3 As of June 2022 Cumulative

Year	New Clubs	Dropped Clubs	Gain/ Loss Clubs	New Members	Charter Members	Reinstate Members	Transfer Members	Total Member Added	Total Members Dropped	Gain/ Loss Members
2017-2018	0	6	-6	150	7	12	13	182	433	-251
2018-2019	5	1	4	113	138	13	15	279	240	39
2019-2020	4	4	0	152	92	25	14	283	269	14
2020-2021	9	3	6	182	240	28	6	456	340	116
2021-2022	8	0	8	281	238	14	13	546	349	197
Average	5	3	2	176	143	18	12	349	326	23









MBR0065 Page 2 of 2 3/8/2023 9:27:23AM